


For Lease

102-106 Turner Street

102-106 Turner Street, Port Melbourne, VIC 3207

Industrial Available now


 175 - 1,999 sqm


About

The land is a north-facing irregular-shaped flat allotment with the warehouse bordering the rear and sides of the property line. There are two entry/exit driveways with 30-car parking bays.


Amenities

 On-site parking

 Nearby parking

 Nearby café

Sustainability

 Solar PV arrays

Availability

Unit Name	Unit Type	Lettable Area (sqm)	Availability
Warehouse 2	Office	175 sqm	Available now
Warehouse 1	Warehouse	1,824 sqm	Q2 2025